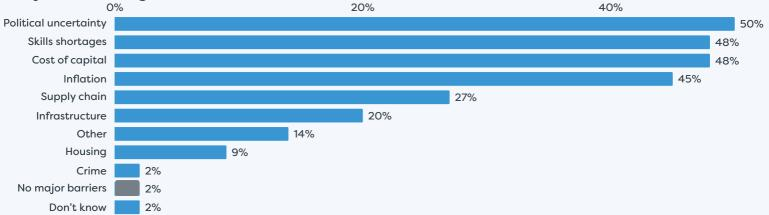


Survey Responses for the Agriculture/Forestry/Fishing Sector



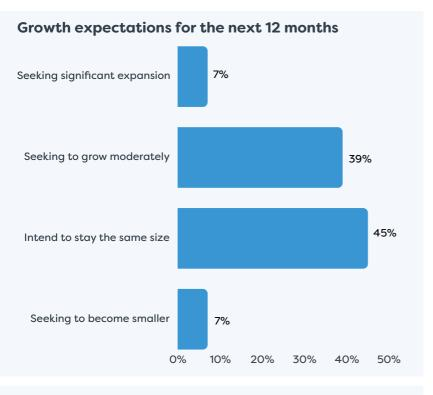


Major barriers to growth

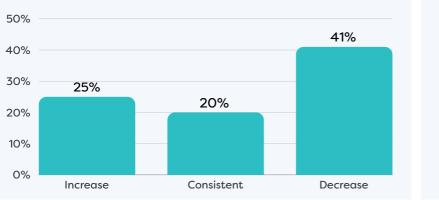




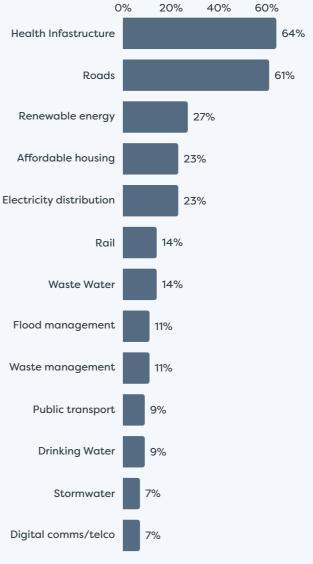
Survey Responses for the Agriculture/Forestry/Fishing Sector



Business revenue performance over past 12 months



Regional infrastructure priorities



Business profitability performance relative to previous 12 months

Increase Consistent Decrease Don't know/Not Stated

	23%	16%	50		11%
0%	20%	4	60%	80%	100%

Profitability expectations for the next 12 months

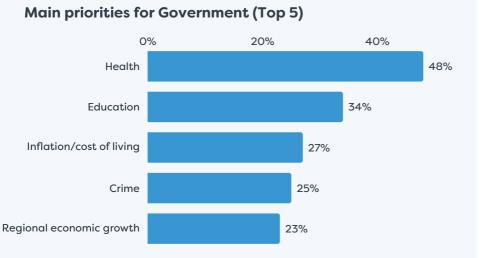
Increase Consistent Decrease Don't know/Not Stated

	27%	23%	45%		5%
0%	20%	40%	60%	80%	100%

Waikato Regional Business Sentiment Survey November 2023



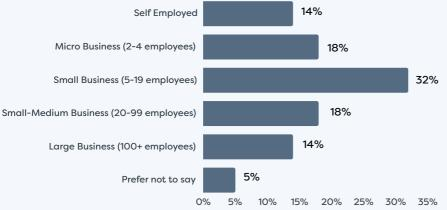
Survey Responses for the Agriculture/Forestry/Fishing Sector



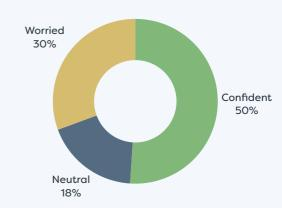
Business has a climate change policy/strategy?



Business category



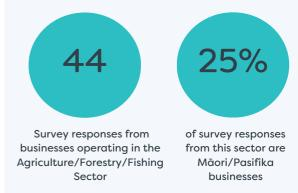
Confidence on availability and security of future energy supply



Confidence on availability and security of future water supply



District level respondent overview



FOOTNOTES:

- Respondent profiles do not align to either district population contribution or sector GDP contribution, results are indicative only
- Results have been rounded to enable summation of data, some rounding errors may occur
- All insights and observations from 44 samples received
- Surveys were conducted by online survey from 1 17 November 2023
- Net confidence scores are calculated by subtracting the % of negative responses from the % of positive