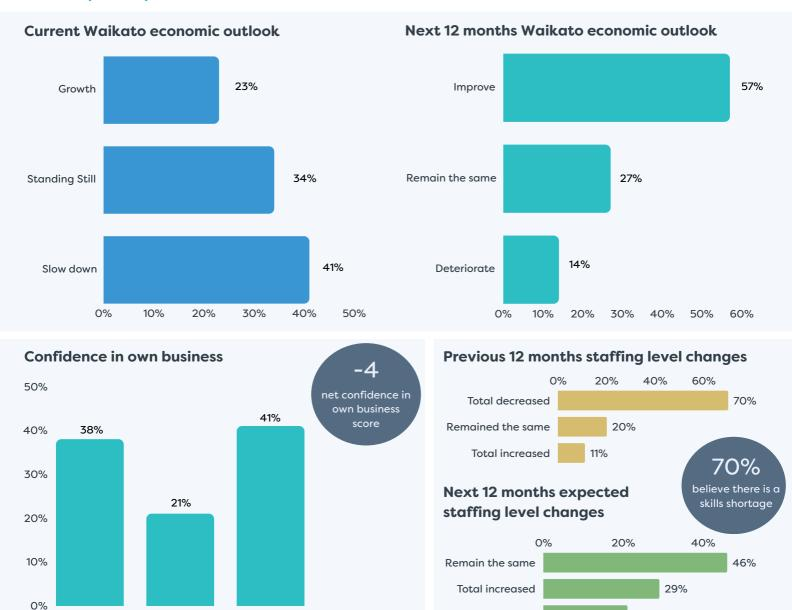
Waikato Regional Business Sentiment Survey November 2023



Survey Responses for the Construction Sector

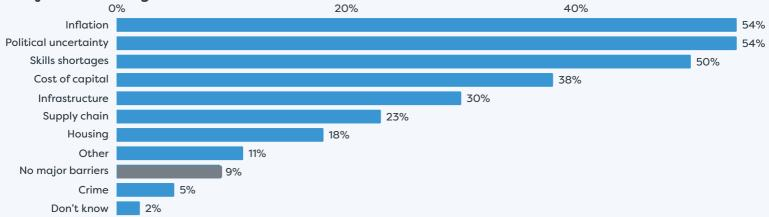


Major barriers to growth

Neutral

Worried

Confident



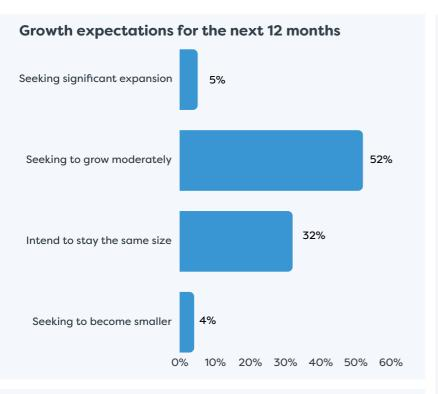
Total decreased

21%

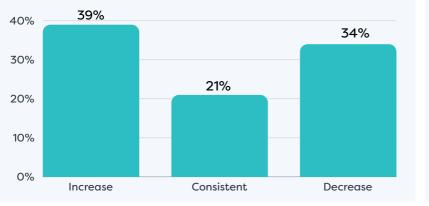
Waikato Regional Business Sentiment Survey November 2023



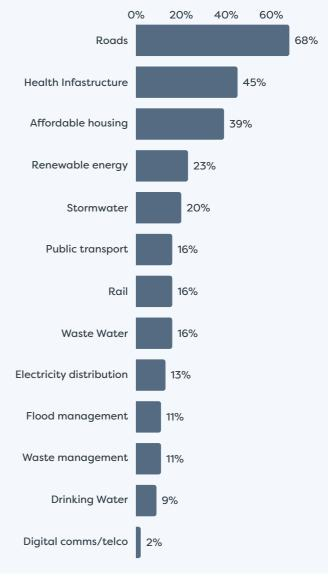
Survey Responses for the Construction Sector



Business revenue performance over past 12 months



Regional infrastructure priorities



Business profitability performance relative to previous 12 months

Increase Consistent Decrease Don't know/Not Stated

	48%		14%	29%	9%
0%	20%	40%	60%	80%	100%

Profitability expectations for the next 12 months

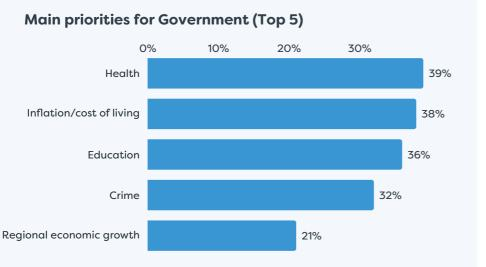
Increase Consistent Decrease Don't know/Not Stated

	34%	32%		30%	4%
0%	20%	40%	60%	80%	100%

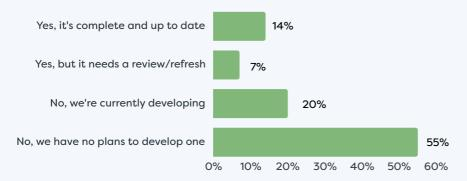
Waikato Regional Business Sentiment Survey November 2023



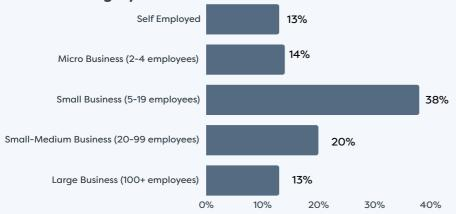
Survey Responses for the Construction Sector



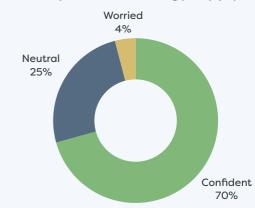
Business has a climate change policy/strategy?



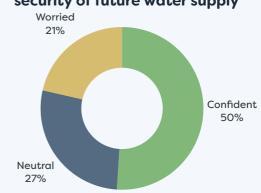
Business category



Confidence on availability and security of future energy supply



Confidence on availability and security of future water supply



District level respondent overview



FOOTNOTES:

- Respondent profiles do not align to either district population contribution or sector GDP contribution, results are indicative only
- Results have been rounded to enable summation of data, some rounding errors may occur
- All insights and observations from 56 samples received
- Surveys were conducted by online survey from 1 17 November 2023
- Net confidence scores are calculated by subtracting the % of negative responses from the % of positive