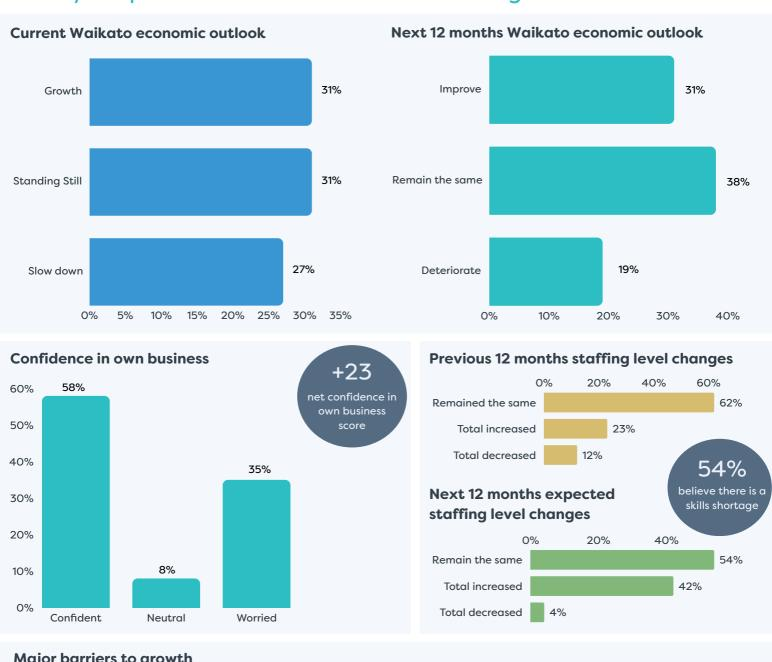
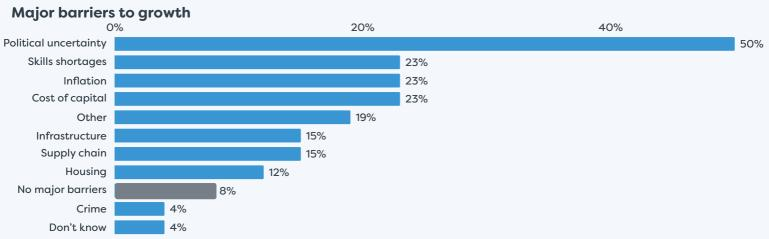
Waikato Regional Business Sentiment Survey November 2023



Survey Responses for the Education & Training Sector





Waikato Regional Business Sentiment Survey November 2023



40%

42%

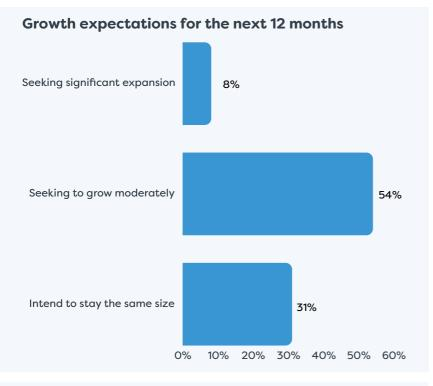
38%

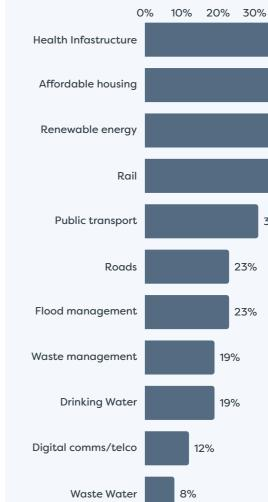
38%

35%

31%

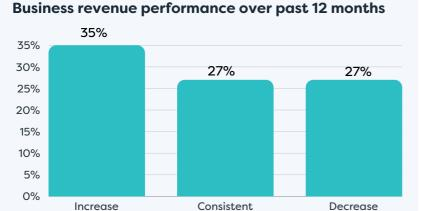
Survey Responses for the Education & Training Sector





Electricity distribution

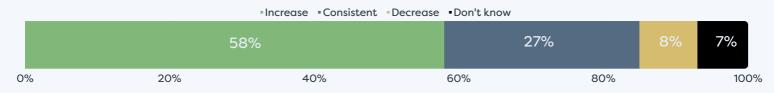
Regional infrastructure priorities



Business profitability performance relative to previous 12 months



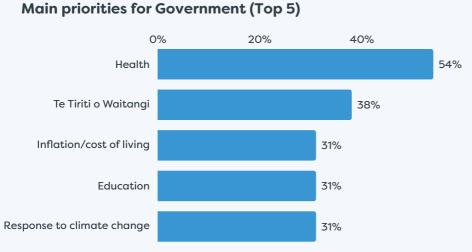
Profitability expectations for the next 12 months

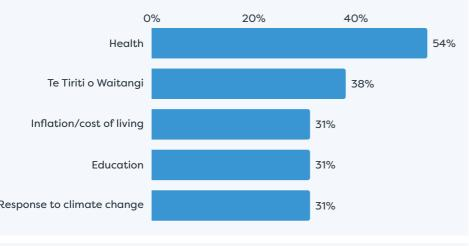


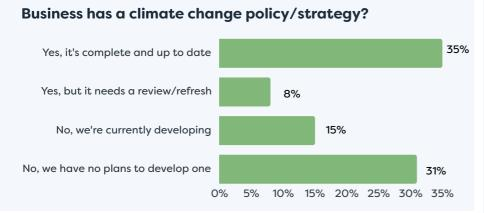
Waikato Regional Business **Sentiment Survey November 2023**

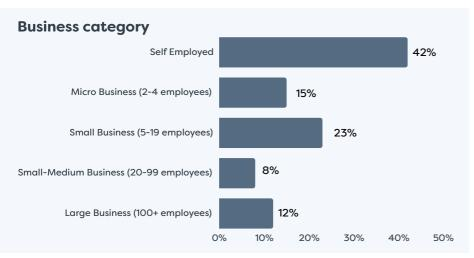


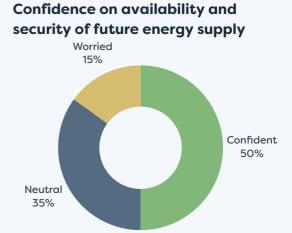
Survey Responses for the Education & Training Sector

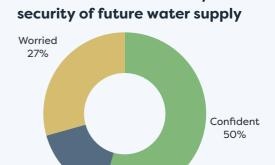












Neutral

Confidence on availability and



FOOTNOTES

- · Respondent profiles do not align to either district population contribution or sector GDP contribution, results are indicative only
- · Results have been rounded to enable summation of data, some rounding errors may occur
- · All insights and observations from 26 samples received
- Surveys were conducted by online survey from 1 17 November 2023
- · Net confidence scores are calculated by subtracting the % of negative responses from the % of positive