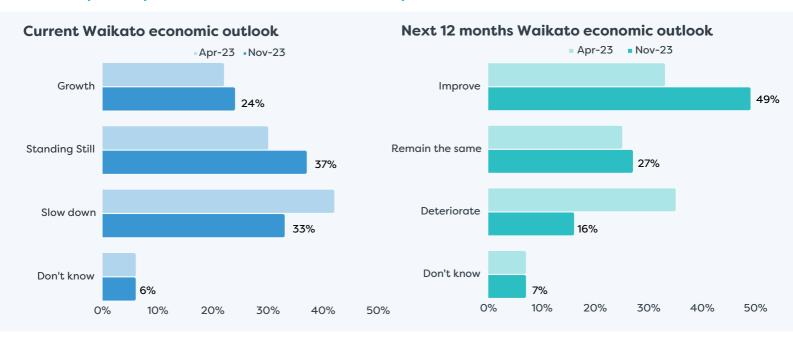
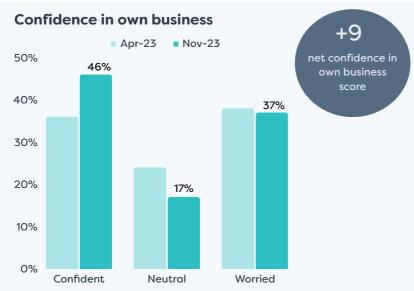
# Waikato Regional Business Sentiment Survey November 2023

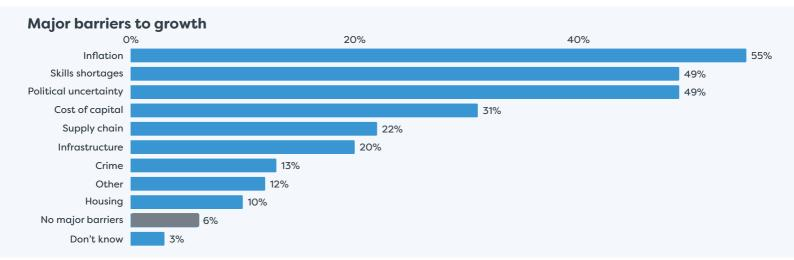


### Survey Responses for Hamilton City





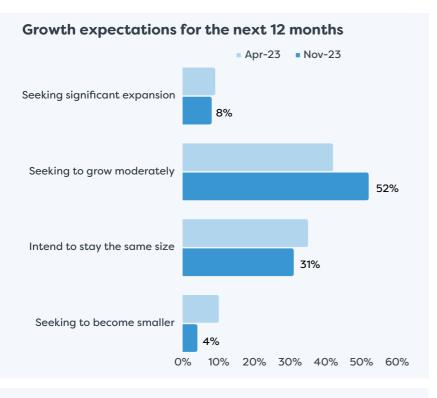


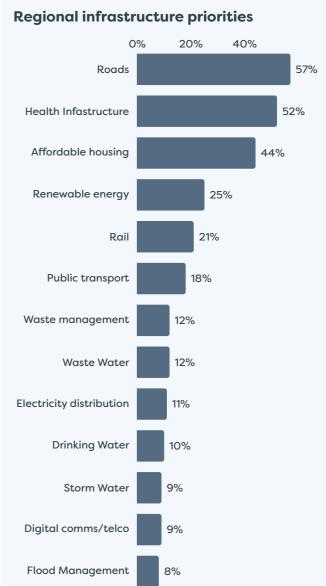


# Waikato Regional Business Sentiment Survey November 2023

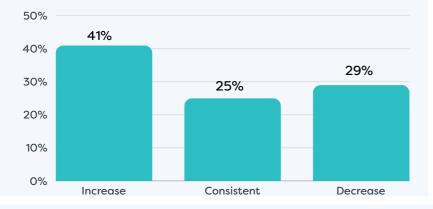


### Survey Responses for Hamilton City





#### Business revenue performance over past 12 months



#### Business profitability performance relative to previous 12 months



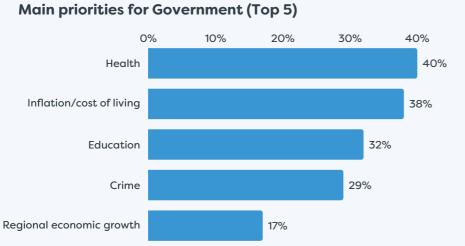
#### Profitability expectations for the next 12 months



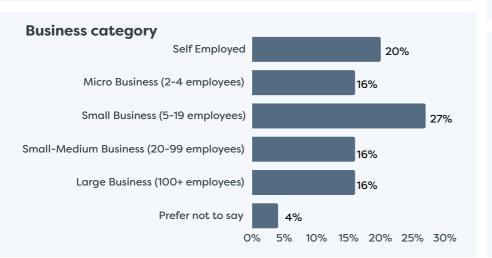
## Waikato Regional Business Sentiment Survey November 2023

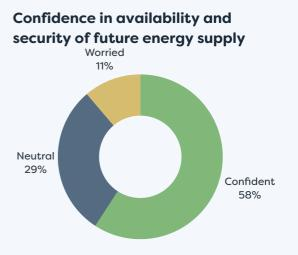


### Survey Responses for Hamilton City

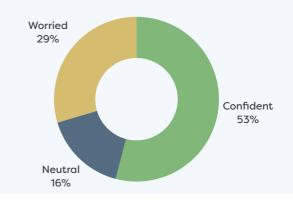


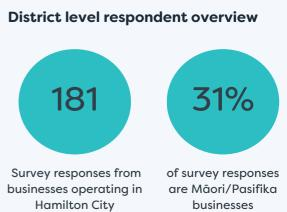












#### FOOTNOTES

• Respondent profiles do not align to either district population contribution or sector GDP contribution, results are indicative only

15%

20%

30%

39%

- Results have been rounded to enable summation of data, some rounding errors may occur
- All insights and observations from 181 samples received
- Surveys were conducted by online survey from 1 17 November 2023
- · Net confidence scores are calculated by subtracting the % of negative responses from the % of positive

No, we're currently developing

No, we have no plans to develop one