Waikato Regional Business Sentiment Survey November 2023

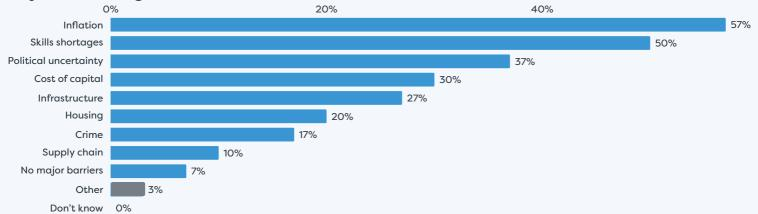


Survey Responses for Pasifika Businesses



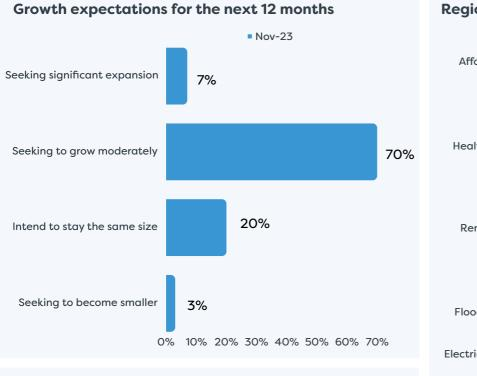


Major barriers to growth

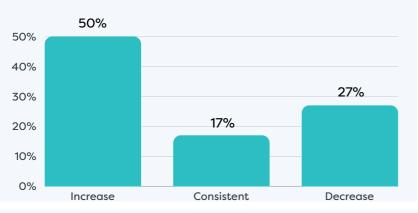




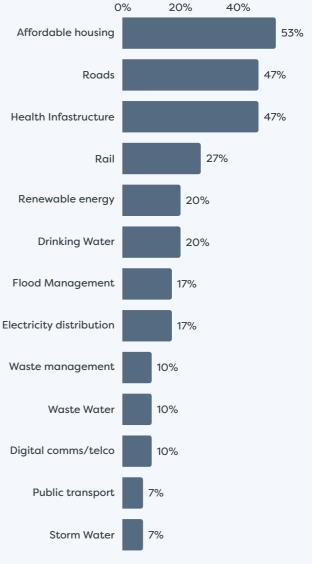
Survey Responses for Pasifika Businesses



Business revenue performance over past 12 months



Regional infrastructure priorities



Business profitability performance relative to previous 12 months

Increase Consistent Decrease Don't know/Not Stated

	47%		10%			13%
0%	20%	40%		60%	80%	100%

Profitability expectations for the next 12 months

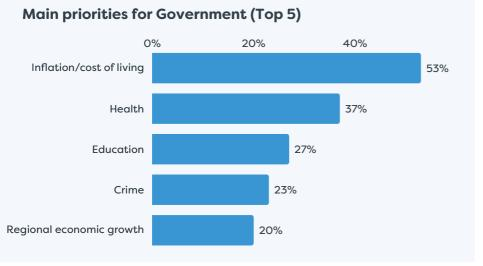
Increase Consistent Decrease Don't know/Not Stated

60%				13%	17%	10%
0%	20%	40%	60	%	80%	100%

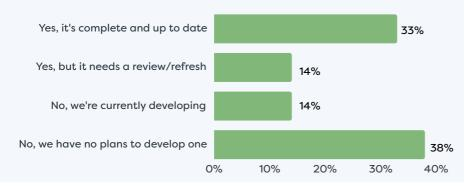
Waikato Regional Business Sentiment Survey November 2023



Survey Responses for Pasifika Businesses

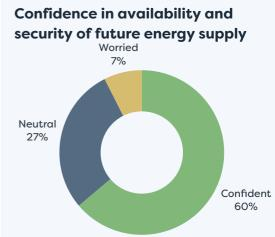


Business has a climate change policy/strategy?

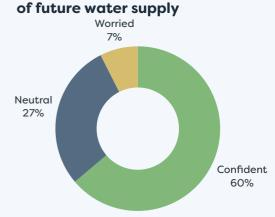


Business category

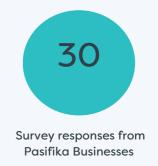




Confidence in availability and security



District level respondent overview



FOOTNOTES:

- Respondent profiles do not align to either district population contribution or sector GDP contribution, results are indicative only
- Results have been rounded to enable summation of data, some rounding errors may occur
- All insights and observations from 30 samples received
- Surveys were conducted by online survey from 1 17 November 2023
- Net confidence scores are calculated by subtracting the % of negative responses from the % of positive