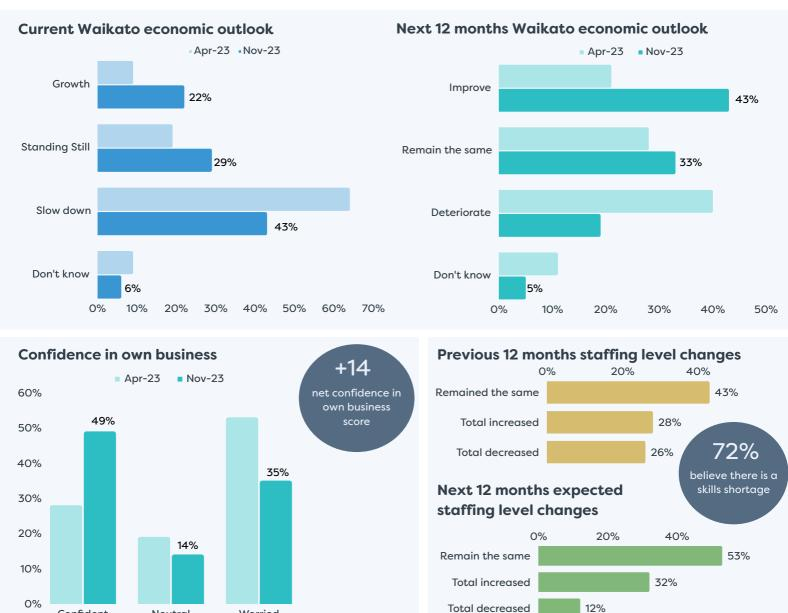


Survey Responses for Thames-Coromandel District

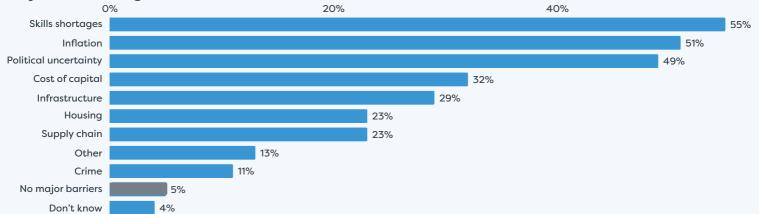


Major barriers to growth

Neutral

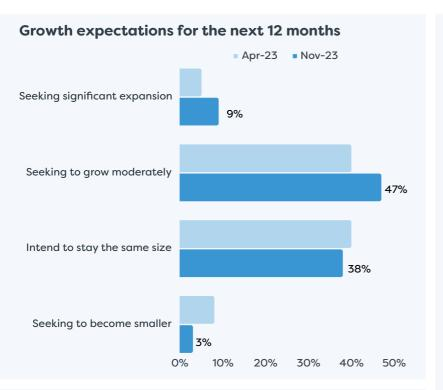
Worried

Confident

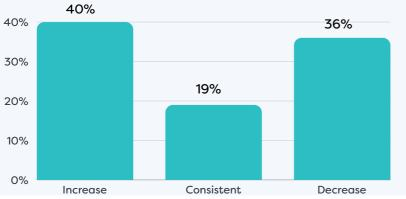




Survey Responses for Thames-Coromandel District



Business revenue performance over past 12 months



Business profitability performance relative to previous 12 months

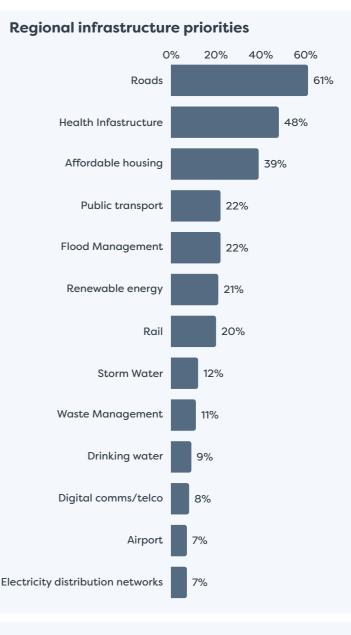
Increase Consistent Decrease Don't know/Not Stated

	39.18%	1	6.49%		8.24%
0%	20%	40%	60%	80%	100%

Profitability expectations for the next 12 months

Increase Consistent Decrease Don't know/Not Stated

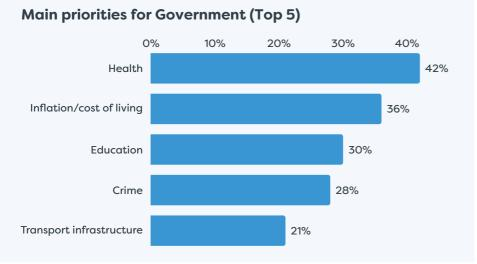
	48%		23%	21%	8%
0%	20%	40%	60%	80%	100%



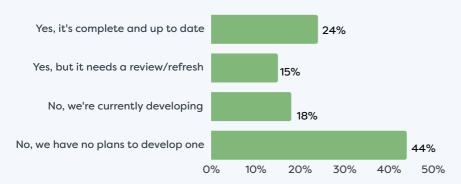
Waikato Regional Business Sentiment Survey November 2023



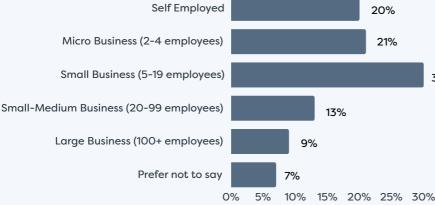
Survey Responses for Thames-Coromandel District

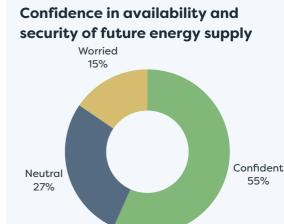


Business has a climate change policy/strategy?



Business category

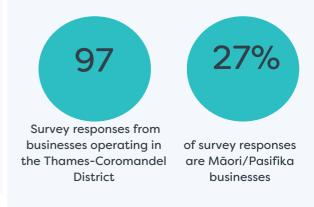




Confidence in availability and security of future water supply



District level respondent overview



FOOTNOTES:

• Respondent profiles do not align to either district population contribution or sector GDP contribution, results are indicative only

30%

- Results have been rounded to enable summation of data, some rounding errors may occur
- All insights and observations from 97 samples received
- Surveys were conducted by online survey from 1 17 November 2023
- Net confidence scores are calculated by subtracting the % of negative responses from the % of positive