Waikato Regional Business Sentiment Survey November 2023



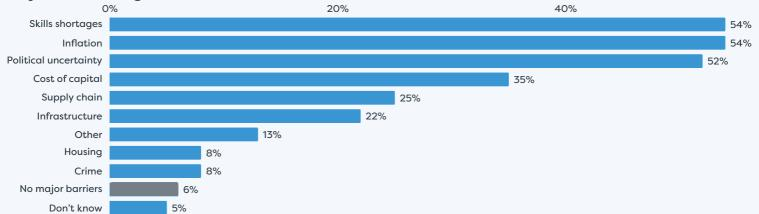
50%

Survey Responses for Waipā District



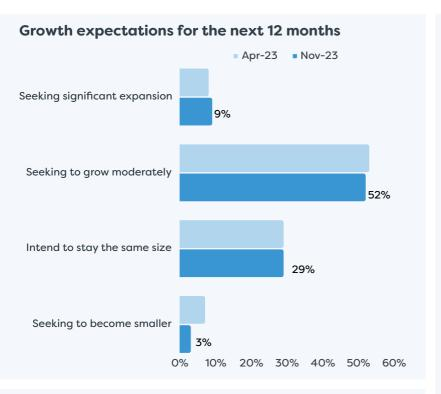


Major barriers to growth

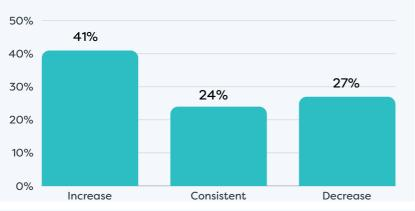




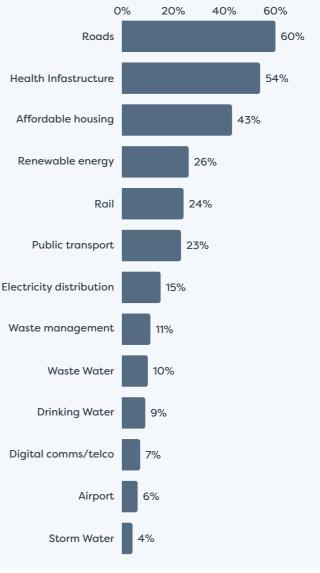
Survey Responses for Waipā District



Business revenue performance over past 12 months



Regional infrastructure priorities



Business profitability performance relative to previous 12 months

Increase Consistent Decrease Don't know/Not Stated

	42%		19%		11%
0%	20%	40%	60%	80%	1009

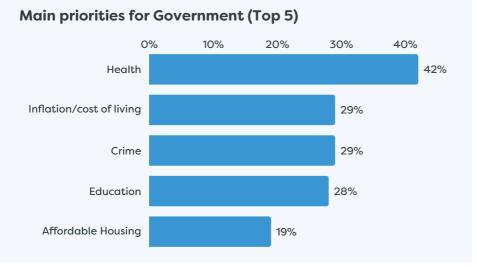
Profitability expectations for the next 12 months

		Increase	Consistent Decrease	on't know/Not Stated	
	45%		21%	26%	9%
0%	20%	40%	60%	80%	100%

Waikato Regional Business Sentiment Survey November 2023



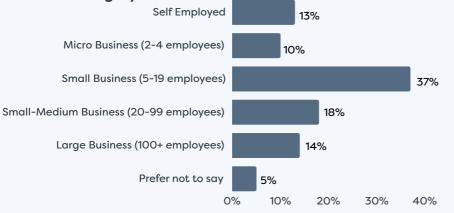
Survey Responses for Waipā District

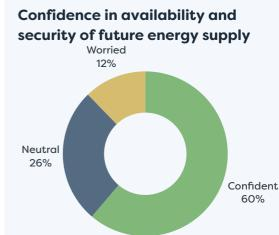


Business has a climate change policy/strategy?

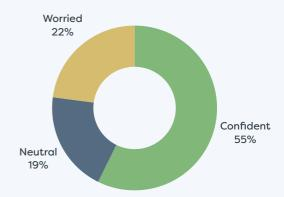


Business category

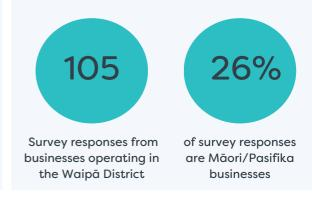




Confidence in availability and security of future water supply



District level respondent overview



FOOTNOTES:

- Respondent profiles do not align to either district population contribution or sector GDP contribution, results are indicative only
- Results have been rounded to enable summation of data, some rounding errors may occur
- All insights and observations from 105 samples received
- Surveys were conducted by online survey from 1 17 November 2023
- Net confidence scores are calculated by subtracting the % of negative responses from the % of positive